### 2021-2022 District Goals

## **Wellness**



#### **Panorama – School Climate**

#### % responding favorably

Students	Sense of Belonging			School Climate			
	Elementary	Middle	High	Elementary	Middle	High	
All	73 (70/80)	53 (70/70)	49 (80/80)	71 (60/70)	62 (70/80)	59 (50/80)	
Asian	75	64	<mark>36</mark>	<mark>60</mark>	80	64	
Black	<mark>63</mark>	49	41	72	61	55	
Latino	86	Fewer than 10 students	Fewer than 10 students	79	Fewer than 10 students	Fewer than 10 students	
Multiracial	<mark>61</mark>	<mark>43</mark>	<mark>32</mark>	<mark>59</mark>	63	<mark>45</mark>	
W/bite	75	54	51	72	61	50	

2

#### **Panorama – School Climate**

#### % responding favorably

Students	Sense of Belonging			School Climate		
	Elementary	Middle	High	Elementary	Middle	High
All	73	53	49	71	62	59
EL	NR	NR	NR	NR	NR	NR
Gifted	74	51	51	70	61	59
SPED	63	50	37	60	57	46
F/R Lunch	60	45	41	60	56	48



## **OHYES! - Support From Adults at School**

I can go to adults at my school for help if I needed it.

	OHYES!		Co	ounty	District	
Response	n	%	n	%	n	%
Strongly disagree	2375	8.22	432	5.94	52	7.43
Disagree	3049	10.56	759	10.43	75	10.71
Neutral	7283	25.22	1895	26.04	211	30.14
Agree	10445	36.17	2763	37.96	252	36.00
Strongly agree	5725	19.83	1429	19.63	110	15.71
Total	28877	100.00	7278	100.00	700	100.00

Table 37: Level of support from adults at school



#### **Panorama - Student Competency**

#### **Strengths:**

- Self Management
- Social Awareness
- Emotional Regulation (Secondary)

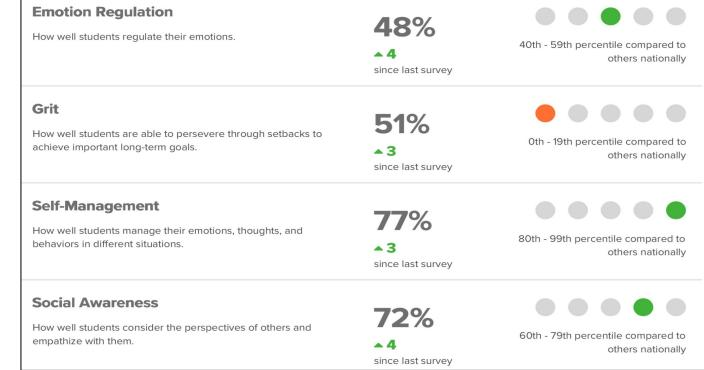
#### Areas to Develop:

- Grit
- Emotional Regulation (Elementary)

District Goal: 4th or 5th Quintile



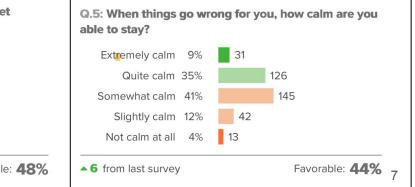
#### Elementary



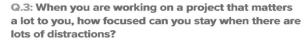


Emotion Regulation		Q.1: How often are you a bad mood?	ble to pull yourself out of a
	1	Almost always 11%	38
Your average	Change	Frequently 32%	114
400/		Sometimes 39%	138
<b>48</b> %	▲4	Once in a while 14%	50
359 responses	since last survey	Almost never 5%	17
		▲ 4 from last survey Q.4: Once you get upset yourself to relax?	Favorable: <b>43%</b> t, how often can you get
		Almost always 14%	49
		Frequently 35% Sometimes 35%	125
000000		Once in a while 13%	48
		Almost never 3%	11
SCHOOLS		▲ 3 from last survey	Favorable: <b>48%</b>

Q.2: When everybody around you gets angry, how relaxed can you stay? Extremely relaxed 10% 35 Quite relaxed 32% 112 124 Somewhat relaxed 35% Slightly relaxed 18% 63 Not relaxed at all 6% 21 ▲ 3 from last survey Favorable: 41%

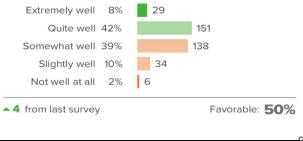


Grit		Q.1: How often do you st for more than 3 months	tay focused on the same goal at a time?	Q.2: If you fail at an imp to try again?	ortant goal, how likely are you
	í.	Almost always 9%	31	Extremely likely 15%	55
Your average	Change	Frequently 29%	105	Quite likely 42%	150
		Sometimes 41%	145	Somewhat likely 28%	100
<b>51%</b>	▲3	Once in a while 14%	51	Slightly likely 13%	47
359 responses	since last survey	Almost never 7%	25	Not at all likely 1%	5
555 Tesponses	ſ	▲ 8 from last survey	Favorable: <b>38%</b>	▼ 3 from last survey	Favorable: <b>57%</b>





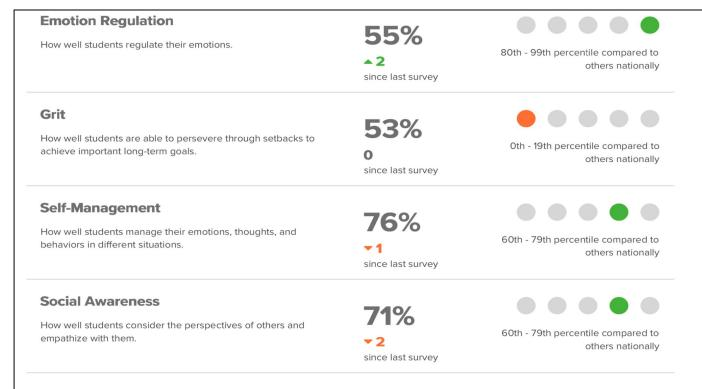
Q.4: If you have a problem while working towards an important goal, how well can you keep working?





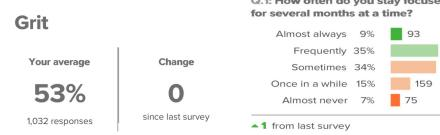
8

Secondary



BEXLEY

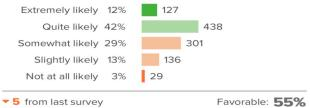
1,032 responses



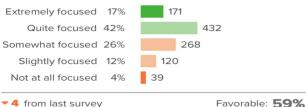
Q.1: How often do you stay focused on the same goal



Q.2: If you fail to reach an important goal, how likely are you to try again?

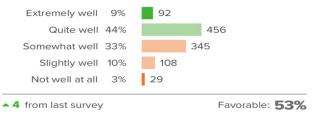


Q.3: When you are working on a project that matters a lot to you, how focused can you stay when there are lots of distractions?



4 from last survey

Q.4: If you have a problem while working towards an important goal, how well can you keep working?





## **OHYES! - Adverse Childhood Experiences**

Table 19: Adverse Childh	ood Experiences	(ACEs) b	y category
--------------------------	-----------------	----------	------------

	OHYES!		Co	County		strict
	n	%	n	%	n	%
Abuse						
Physical Abuse	2072	6.83	430	5.64	37	4.99
Emotional Abuse	8135	26.82	1783	23.37	165	22.27
Household Challenges						
Witnessed Domestic Violence	2279	7.51	352	4.61	20	2.70
Household Mental Illness	7570	24.66	1799	23.24	204	27.13
Household Substance Abuse	6656	21.68	1147	14.82	102	13.56
Parental Separation or Divorce	11424	37.66	2190	28.71	216	29.15
Incarcerated Household Members	4103	13.37	520	6.72	40	5.32



# **OHYES! - Illicit Drug Use**

During the past year, have you used any of the following? Note: Respondents could select all that apply.

	OHY	OHYES! Con		unty	Dis	strict
	n	%	n	%	n	%
did not use illicit drugs in past year	28217	97.12	7182	97.81	692	97.19
cocaine (powder, crack or freebase)	183	0.63	42	0.57	5	0.70
inhalants, sniffed glue, breathed	322	1.11	58	0.79	8	1.12
aerosols paints or sprays to get high						
heroin	81	0.28	15	0.20	1	0.14
methamphetamines	96	0.33	16	0.22	1	0.14
ecstasy	154	0.53	31	0.42	<b>3</b>	0.42
hallucinogenic drugs	287	0.99	68	0.93	7	0.98
steroid pills or shots without a	83	0.29	14	0.19	1	0.14
prescription						
synthetic marijuana	291	1.00	53	0.72	5	0.70

Table 112: Illicit drugs used during the past year



# **OHYES! - Illicit Drug Use**

During the past 12 months, has anyone offered, sold, or given you an illegal drug at any of the following places? Note: Respondents could select all that apply

	OHYES!		Co	County		District	
	n	%	n	%	n	%	
On school property	1414	4.89	418	5.75	22	3.09	
On the school bus	441	1.53	92	1.27	2	0.28	
At a friend's house	1431	4.95	356	4.90	35	4.92	
In my neighborhood	1150	3.98	281	3.87	46	6.47	
At none of these locations	26046	90.10	6535	89.94	635	89.31	

Table 113: Illegal drug solicitation during the past year



During the past 12 months, did you ever feel so sad or hopeless almost every day for two weeks or more in a row that you stopped doing some usual activities?

	OH	OHYES!		ounty	District	
Response	n	%	n	%	n	%
No	22646	74.07	5949	77.31	589	78.32
Yes	7926	25.93	1746	22.69	163	21.68
Total	30572	100.00	7695	100.00	752	100.00

Table 55: Felt sad or hopeless almost every day for two weeks or more in a row during the past year

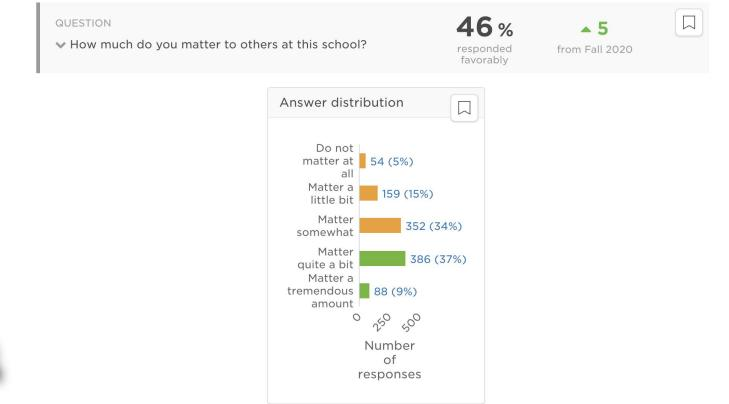


During the past 12 months, did you ever seriously consider attempting suicide?

	OH	YES!	Co	ounty	District		
Response	n	%	n	%	n	%	
No	26388	86.88	6757	88.49	653	87.07	
Yes	3984	13.12	879	11.51	97	12.93	
Total	30372	100.00	7636	100.00	750	100.00	



#### Panorama - Student Competency Measures - Secondary





Among those who have seriously considered attempting suicide in the past 12 months: During the past 12 months, how many times did you actually attempt suicide?

Response	OHYES!		County		District	
	n	%	n	%	n	%
0 times	2151	54.55	561	64.48	63	65.62
1 time	961	24.37	166	19.08	15	15.62
2 or 3 times	573	14.53	99	11.38	12	12.50
4 or 5 times	131	3.32	23	2.64	4	4.17
6 or more times	127	3.22	21	2.41	<b>2</b>	2.08
Total	3943	100.00	870	100.00	96	100.00

Table 57: Number of times attempted suicide during the past year



Among those who attempted suicide in the past 12 months: If you attempted suicide during the past 12 months, did any attempt result in injury, poisoning, or overdose that had to be treated by a doctor or nurse?

Table 58: Attempted suicide that resulted in injury, poisoning, or overdose that had to be treated during the past year

Response	OHYES!		County		District	
	n	%	n	%	n	%
No	1417	79.79	245	80.07	28	87.50
Yes	359	20.21	61	19.93	4	12.50
Total	1776	100.00	306	100.00	32	100.00

